





### **FEATURES**

- Liquid and gas media compatible with Stainless Steel
- Miniature design (body ø11 mm)
- IP66 rating

### **APPLICATIONS**

- Motorsports
- Downhole Exploration
- Hydraulic Pressures
- Transportation

# **EPRB-1** Miniature Pressure Transducer

## **SPECIFICATIONS**

- Ranges from 3.5 to 700 bar (50 to 10,000 psi)
- Unique pressure reference version Absolute
- Combined linearity & hysteresis < 0.25%
- Operating temperature up to 150 °C (300 °F)
- 0.5 to 4.5V amplified output

**EPRB-1** is an ultra miniature pressure transducer, he is made of 100% stainless steel welded construction. It is designed for severe environment where minimum size and light weight are required.

**EPRB-1** models have amplified output, either 5Vdc regulated or  $8-30V_{DC}$  or 4-20 mA for use on vehicle, military, test equipment or on a test bench.

On request, Instruction documents can be provided to ease the selection and use of our sensors and provide helpful tips.



## STANDARD RANGES

RANGES (FS)		<b>REF. PRESSURE</b>	PROOF PRESSURE	BURST PRESSURE
bar	psi	abs. (type3)	(rated pressure)	(rated pressure)
3.5	50	•	2 x FS	3 x FS
6	100	•	2 x FS	3 x FS
10	150	•	2 x FS	3 x FS
20	300	•	2 x FS	3 x FS
35	500	•	2 x FS	3 x FS
60	1K	•	2 x FS	3 x FS
100	1.5K	•	2 x FS	3 x FS
200	ЗK	•	2 x FS	3 x FS
350	5K	•	2 x FS	3 x FS
700	10K	•	1.5 x FS	2 x FS

## PERFORMANCE SPECIFICATIONS (typical values at temperature 23°C)

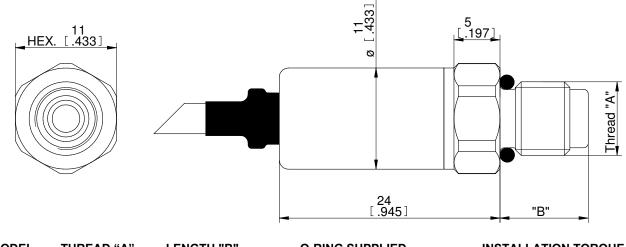
PARAMETERS	VALUES	NOTES	
Supply Voltage	Version U: 8 to 32 $V_{DC}$ Version R: 5 $V_{DC}$ reg.		
Max Current	< 8 mA		
Non-Repeatability	±0.05% FS		
Combined Non-Linearity & Hysteresis	± 0.25% FS		
Long term stability	Zero Offset = 0.1%FS/year Sensitivity = 0.1%/year		
Bandwidth (-3 dB)	400 Hz		
Thermal Zero Shift "TZS" in CTR	±1% FS /50°C ± 0.5%FS /50° C	Ranges ≤ 10 bar or 150 psi Ranges > 10 bar or 150 psi	
Thermal Sensitivity Shift "TSS" in CTR	±0.75% /50°C ± 0.5% /50° C	Ranges ≤ 10 bar or 150 psi Ranges > 10 bar or 150 psi	
Operating Temperature Range (OTR)	-40° C to 150° C		
Compensated Temperature Range (CTR)	0° C to 100° C		
Sensitivity "FSO"	4V ± 50mV	Signal 0.5 to 4.5V for 0 to FS	
Zero Offset	0.5V ±100mV 0.5V ± 50mV	Ranges ≤ 10 bar or 150 psi Ranges > 10 bar or 150 psi	
Vibration	2g (10Hz to 60Hz) and 20g (60Hz to 1 KHz)		
Shock (1/2 sine)	50g (11 ms) and 200g (6 ms)		
Weight (without cable)	13g + 20g per meter of cable		
Ingress Protection	IP66		

### **CE** compliance

EN55022 Emissions Class A & B
IEC61000-4-2 Electrostatic Discharge Immunity (1kV contact)
IEC61000-4-3 EM Field Immunity (3V/m)
IEC61000-4-4 Electrical Fast Transient Immunity (1kV)



## **DIMENSIONS**



мо	DEL	THREAD "A"	LENGTH "B"	O-RING SUPPLIED	INSTALLATION TORQUE
I	N	M5x0.8	8.6 (.34")	Ø3.5x1.5 FKM Fluoroelastomer	1 Nm (2 Nm max.)
Y	V	10-32 UNF-2A	8.6 (.34")	Ø3.5x1.5 FKM Fluoroelastomer	1 Nm (2 Nm max.)
:	S	M8X1	9.6 (.38")	Ø6.07x1.78 FKM Fluoroelastomer	2.5 Nm (5 Nm max.)
(	Q	5/16-24 UNF-2A	9.6 (.38")	Ø6.07x1.78 FKM Fluoroelastomer	2.5 Nm (5 Nm max.)

## **INSTALLATION & CONNECTION**

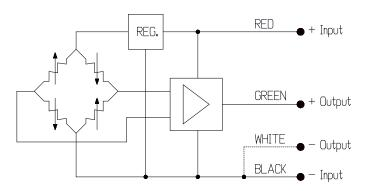
ECOMMENDED MO	UNTED PORT		
Thread "A"	Dim. "B"	Dim. "C"	Dim. "D"
M5x0.8	5.6 mm	1.5 mm	0.2 mm
10-32 UNF	0.22"	0.060"	0.01"
M8x1	8.8 mm	1.9 mm	0.4 mm
5/16-24 UNF-2A	0.35"	0.075"	0.015"

Tolerances on dimensions =  $\pm 0.05$  mm (0.002")

#### WIRING:

Standard: 1 meter of unshielded cable 3 x AWG24

Option SC00M: shielded cable 4 x AWG26 (Replace "00" with total length in meter; cable shield is connected to sensor's body)



8

(R:.006")



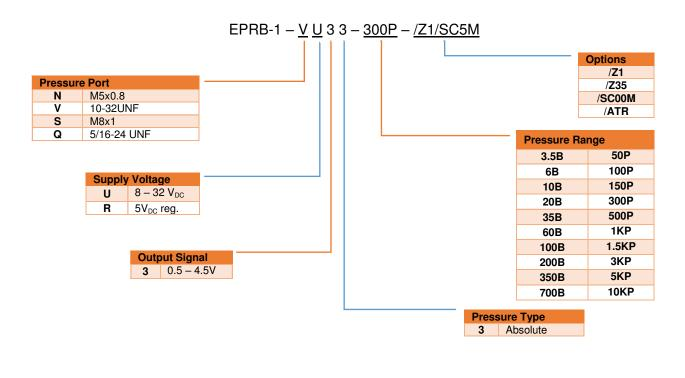
### **OPTIONS AND ACCESSORIES**

OPTIONS	CODES	DESCRIPTIONS
Compensated Temperature Ranges	Z1	-20° C to 40° C
	Z35	+20° C to 120° C
Shielded cable (4 leads x AWG26)	SC00M	Replace "00" with total length in meters (SC1M ; SC3M ; SC5M…)
Acceptance Test Report	ATR	ATR for a complete Acceptance Test Report provided with transducer

### **ORDERING INFORMATION**

The bar range models can only be supplied with a metric thread design (Pressure Port N or S).

The **psi** range models can only be supplied with an imperial thread design (Pressure Port V or Q).



#### **NORTH AMERICA**

Measurement Specialties, Inc., a TE Connectivity Company Phone: +1 800-522-6752 Email: customercare.frmt@te.com

#### EUROPE

Measurement Specialties (Europe), Ltd., a TE Connectivity Company Phone: +31 73 624 6999 Email: customercare.lcsb@te.com

#### ASIA

Measurement Specialties (China), Ltd., a TE Connectivity Company Phone: +86 400-820-6015 Email: <u>customercare.shzn@te.com</u>

#### TE.com/sensorsolutions

Measurement Specialties, Inc., a TE Connectivity company.

Measurement Specialties, TE Connectivity, TE Connectivity (logo) and EVERY CONNECTION COUNTS are trademarks. All other logos, products and/or company names referred to herein might be trademarks of their respective owners.

The information given herein, including drawings, illustrations and schematics which are intended for illustration purposes only, is believed to be reliable. However, TE Connectivity makes no warranties as to its accuracy or completeness and disclaims any liability in connection with its use. TE Connectivity's obligations shall only be as set forth in TE Connectivity's Standard Terms and Conditions of Sale for this product and in no case will TE Connectivity be liable for any incidental, indirect or consequential damages arising out of the sale, resale, use or misuse of the product. Users of TE Connectivity should make their own evaluation to determine the suitability of each such product for the specific application.

© 2015 TE Connectivity Ltd. family of companies All Rights Reserved.