

SCHRACK SR4

FORCE GUIDED RELAYS

INTRODUCTION

TE Connectivity (TE)'s SCHRACK SR4 is a compact and space efficient force guided relay for loads up to 8 A. The optimized ratio between 13 mm width and 16.5 mm height helps allow miniaturization for horizontally or vertically installed PCBs and modules. With its force guided contact set, the state of a contact can be monitored with a diagnostic coverage of 99% (IEC 61508-2) which makes the SR4 highly reliable to design safety circuits. The SR4 is produced both in Europe and China to optimally serve local customers.



FEATURES

- 4 pole contact arrangement with either 3 NO (form A) + 1 NC (form B) contact set or 2 NO (form A) + 2 NC (form B) contact set with force guided relays contacts according to IEC 61810-3 (formerly EN50205)
- Compact design and space efficient
- Height of 16.5 mm fits well in 22.5 mm DIN rail housings

APPLICATIONS

- Emergency shut-off
- Press control
- Machine control
- Elevator and escalator control
- Safety relays

APPROVALS

- VDE Cert. No. 40005334
- UL E214025
- TUV 968/EL 230
- CCC 2020970303000303/2024000303000026



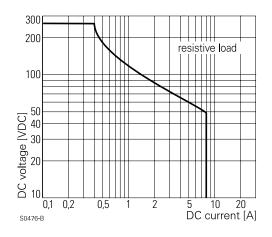




CONTACT DATA

Contact arrangement	3 form A + 1 form B contacts 3 NO + 1 NC 2 form A + 2 form B contacts 2 NO + 2 NC				
Rated voltage	250 VAC				
Maximum switching voltage	400 VAC				
Rated current	8 A				
Contact material	AgSnO ₂				
Contact style	single contact, force guided type A according to EN61810- 3 (formerly EN50205)				
Minimum recommended contact load	5 V/ 10 mA				
Initial contact resistance	\leq 100 m Ω at 1 A, 24 VDC \leq 20 Ω at 10 mA, 5 VDC				
Frequency of operation, with/without load	6/150 min ⁻¹				

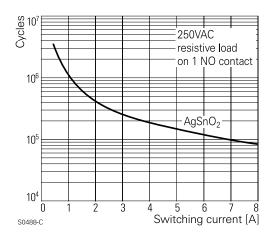
MAX. DC LOAD BREAKING CAPACITY



CONTACT RATINGS FOR SR4

Type	Contact	Load	Cycles			
IEC 61810						
SR4	1xA (NO)	8A, 250 VAC, cosφ=1, 70 °C	20103			
SR4	1xB (NC)	5A, 250 VAC, cosφ=1, 70 °C	20x10 ³			
UL6181	0-1 (former UL 508)					
SR4	A/B (NO/NC)	8 A, 250 VAC, general purpose, 70 °C				
SR4	1xA (1xNO)	6,000				
SR4	1xB (1xNC)	R300				
EN60947-5-1						
SR4	1xA/1xB (1xNO/1xNC)	3 A, 24 VDC, DC13	6,050			
SR4	1xA (1xNO)	3 A, 250 VAC AC-15				
More ratings and information see product specification 2158002						
Mechanical endurance 10x10 ⁶ operations						

TYPICAL ELECTRICAL ENDURANCE



INDUSTRIAL / SCHRACK SR4 2

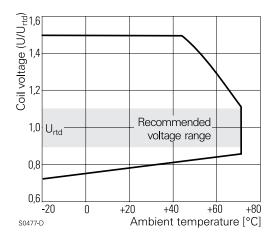
COIL DATA

0 11 11	E \
Coil voltage range	5 VDC to 110 VDC

COIL VERSIONS, DC-COIL

Coil code	Rated voltage VDC	Operate voltage VDC	Release voltage VDC	Coil resistance Ω ±10%	Rated coil power mW
005	5	3.8	0.5	31	806
006	6	4.5	0.6	45	800
009	9	6.8	0.9	101	802
012	12	9.0	1.2	180	800
015	15	11.3	1.5	281	801
018	18	13.5	1.8	405	800
021	21	16.0	2.1	551	800
024	24	18.0	2.4	720	800
036	36	27.0	3.6	1620	800
040	40	30.0	4.0	2000	800
048	48	36.0	4.8	2880	800
060	60	45.0	6.0	4500	800
085	85	63.8	8.5	9031	800
110	110	83.0	11.0	15125	800

COIL OPERATING RANGE DC



All figures are given for coil without pre-energization, at ambient temperature +23 °C.

INSULATION DATA

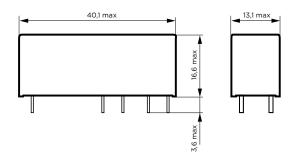
1500 Vrms							
1300 VIIIIS							
4000 Vrms							
2500 Vrms							
Clearance/creepage							
between open contacts microdisconnection							
≥ 10/10 mm							
≥ 3/3.5 mm							
Insulation to EN 62477-1 (former EN 50178), type of insulation							
reinforced							
basic							

OTHER DATA

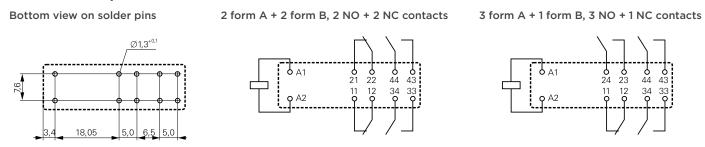
Material compliance	EU RoHS/ELV, China RoHS, REACH, Halogen content refer to the Product Compliance Support Cente at www.te.com/customersupport/ rohssupportcenter				
Ambient temperature	-25 °C to +70 °C				
Category of environmen	tal protection				
IEC 61810	RTIII				
Weight	16 g				
Resistance to soldering h	neat THT				
IEC 60068-2-20	260 °C/5 s				
Packaging/unit					
Czech Republic	tube/10 pcs., box/250 pcs.				
China	tube/14 pcs., box/420 pcs.				

INDUSTRIAL / SCHRACK SR4 3

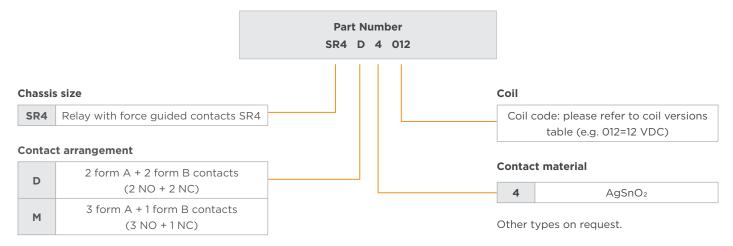
DIMENSIONS (Unit: mm)



PCB LAYOUT / TERMINAL ASSIGNMENT



ORDERING INFORMATION



PRODUCT INFORMATION

				Coil	Part Number	
Product code	Version	Contact configuration Contact material			Preferred for EMEA / Americas shipments *)	Preferred for Asia-Pacific shipments **)
SR4D4005	4 pole relay with force guided contacts	2 form A + 2 form B, 2 NO + 2 NC contacts	AgSnO ₂	5 VDC	7-1415054-1	
SR4D4006				6 VDC	8-1415054-1	
SR4D4009				9 VDC	9-1415054-1	

INDUSTRIAL / SCHRACK SR4 4

	Version	Contact configuration	Contact material	Coil	Part Number	
Product code					Preferred for EMEA / Americas shipments *)	Preferred for Asia-Pacific shipments **)
SR4D4012		2 form A + 2 form B, 2 NO + 2 NC contacts		12 VDC	1415055-1	2071571-4
SR4D4018				18 VDC	1-1415055-1	2071571-6
SR4D4021				21 VDC	2-1415055-1	
SR4D4024				24 VDC	3-1415055-1	2071571-8
SR4D4036	4 pole relay with force			36 VDC	4-1415055-1	
SR4D4040	guided contacts			40 VDC	5-1415055-1	
SR4D4048				48 VDC	6-1415055-1	1-2071571-1
SR4D4060			AgSnO₂	60 VDC	7-1415055-1	
SR4D4085				85 VDC	8-1415055-1	
SR4D4110				110 VDC	9-1415055-1	1-2071571-5
SR4M4005		3 form A + 1 form B, 3 NO + 1 NC contacts		5 VDC	5-1415053-1	
SR4M4006				6 VDC	6-1415053-1	
SR4M4009				9 VDC	7-1415053-1	
SR4M4012				12 VDC	8-1415053-1	5-2071571-4
SR4M4018				18 VDC	9-1415053-1	5-2071571-6
SR4M4021	4 pole relay			21 VDC	1415054-1	
SR4M4024	with force			24 VDC	4-1415053-1	5-2071571-8
SR4M4036	guided contacts			36 VDC	1-1415054-1	
SR4M4040				40 VDC	2-1415054-1	
SR4M4048				48 VDC	3-1415054-1	6-2071571-1
SR4M4060				60 VDC	4-1415054-1	
SR4M4085				85 VDC	5-1415054-1	
SR4M4110				110 VDC	6-1415054-1	6-2071571-5

^{*)} Country of origin Czech Republic

Notes:

- 1. Datasheets and product specification according to IEC 61810-1 and to be used only together with the 'Definitions' section.
- 2. Datasheets and product data is subject to the terms of the disclaimer and all chapters of the 'Definitions' section, available at http://relays.te.com/definitions.
- 3. Datasheets, product data, 'Definitions' section, application notes and all specifications are subject to change.
- 4. For general information on Force-Guided-Relays and our portfolio, please visit http://www.te.com/fgr.
- 5. For more detailed product-specific-information (such as B10d values, switching times, etc) please contact our Product Information Center (https://www.te.com/usa-en/customer-support/customer-service.html) and ask for the product-specification.

te.com

©2024 TE Connectivity Ltd. All Rights Reserved.

TE Connectivity, SCHRACK, TE connectivity (logo), and Every Connection Counts are trademarks owned or licensed by the TE Connectivity Ltd. family of companies. All other logos, products and/or company names referred to herein might be trademarks of their respective owners.

While TE has made every reasonable effort to ensure the accuracy of the information in this document, TE does not guarantee that it is error-free, nor does TE make any other representation, warranty or guarantee that the information is accurate, correct, reliable or current. TE reserves the right to make any changes to the information contained herein without prior notice. TE Connectivity assumes only those obligations set forth in the terms and conditions for this product and shall in no event be liable for any incidental, inclirect, or consequential damages arising out of the sale, resale, use, or misapplication of the product. TE expressly disclaims any implied warranties with respect to the information contained herein, including, but not limited to, implied warranties of merchantability or fitness for a particular purpose. Dimensions, specifications and/or information contained herein are for reference purposes only and are subject to change without notice. Consult TE for the latest dimensions, specifications and/or information. Users of TE Connectivity products must make their own assessment as to whether the respective product is suitable for the respective desired application.

09/24 ED



^{**)} Country of origin China