



TE Connectivity (TE)'s SEACON Switch Products

Underwater Switch Selection Guide

Contents

SEACON Proximity Switch	3-4
Molded Cable (AU Series)	3
Modular Right Angle with MCBH-3M (Micro WET-CON Bulkhead Connector) (Neoprene Mold)	3
Bulkhead Proximity Sensor	4
Modular Straight with MCBH-3M Connector	4
Modular Straight with GRE Connector	4
Modular Straight with MINK-4-FCRL Connector	4
SEACON Dual Switch Proximity Switch	5
MCBH-4M-DO and MCBH-4F-DO Connector Standard	5
MCBH-3M-DO Connector Standard	5
SEACON Molded Cable Switches	6-7
Momentary Switch	6
Rotary Switch (Panel Mount) with MCBH-3M Connector	6
Momentary Switch (Titanium) with GRE (Glass Reinforced Epoxy) Connector	7
Positive Action Switch	7
SEACON Bulkhead Mounted Switches	8-9
Momentary Reed Switch	8
Momentary Switches	9
Push-Pull Switches	9
Rotary Switch	9
Rotary Reed Switch	9
SEACON Proximity Switch Actuators	10-11
SEACON Switch Accessories	12
SEACON Switch Mold Options	13

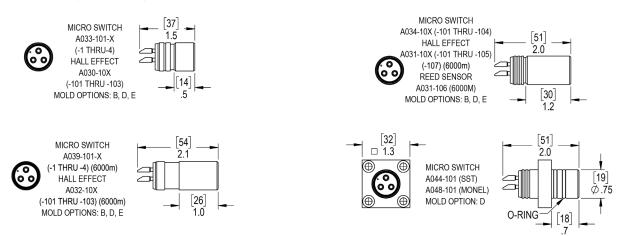
SEACON Proximity Switch

Drawing Number: A130-104-1

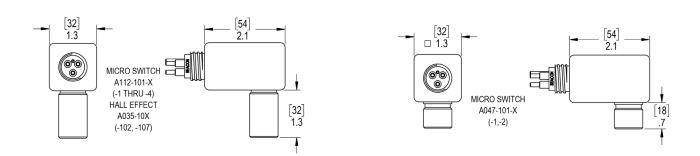
Features

- Micro Switch, 115 VAC/28 VDC, 7 amps or 1 amp max. resistive
- Hall effect, available as sinking, ratiometric (sourcing) or latching
- · Reed switch available as shown
- Housing material 316 stainless steel, optional material titanium and monel
- Mounting thread 3/4-16 UNF-2A, unless specified otherwise
- Typical 3,600m operational depth with options to 7,000m
- Custom designs available
- X=Configurations available

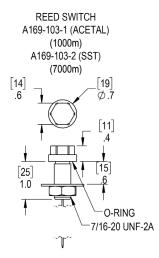
Molded Cable (AU Series)



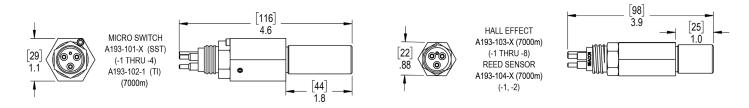
Modular Right Angle with MCBH-3M (Micro WET-CON Bulkhead Connector) (Neoprene Mold)



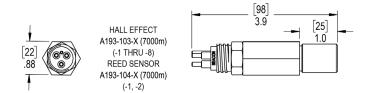
Bulkhead Proximity Sensor



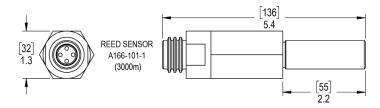
Modular Straight with MCBH-3M Connector



Modular Straight with GRE (Glass Reinforced Epoxy) Connector



Modular Straight with MINK-4-FCRL (MINI-CON Flanged Connector Receptacle) Connector



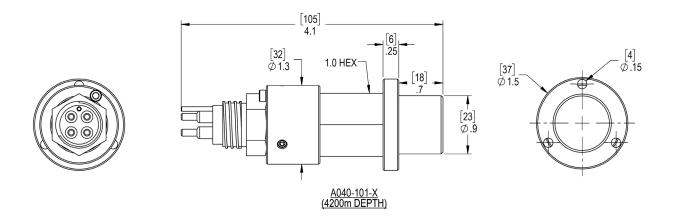
SEACON Dual Switch Proximity Switch

Drawing Number: A130-104-2

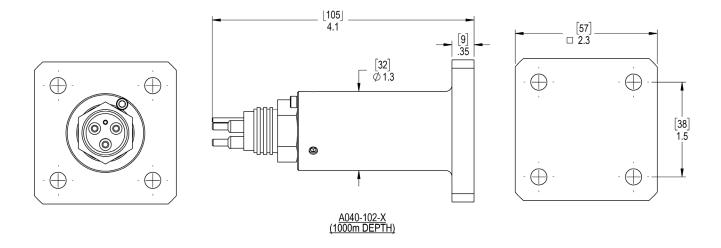
Features

- Dual Micro Switch, 115 VAC/28 VDC, 7amp or 1 amp max. resistive load
- Housing material 316 stainless steel, optional material titanium and monel
- · Operating depth as specified
- · Designed for high shock
- · Custom designs available
- X= Configuration options

MCBH-4M-DO and MCBH-4F-DO Connector Standard (Other MCBH Connectors Available)



MCBH-3M-DO Connector Standard (Other MCBH Connectors Available)



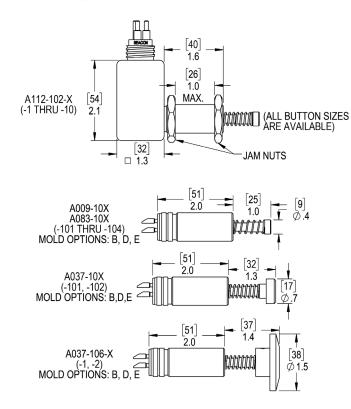
SEACON Molded Cable Switches

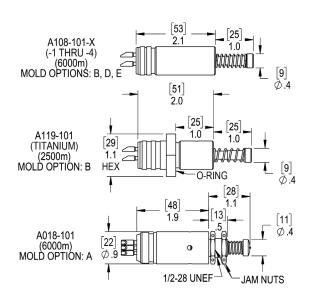
Drawing Number: A130-104-3

Features

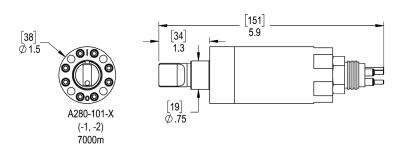
- Micro Switch, 115 VAC/28 VDC, 7amp or 1 amp max. resistive load
- Housing material 316 stainless steel, optional material titanium and acetal
- Mounting thread 3/4-16 UNF-2A unless specified otherwise
- Typical 3,600m operating depth with options 165m to 7,000m
- Custom designs available
- See drawing A130-104-7 for neoprene mold options
- X= Configuration options

Momentary Switch

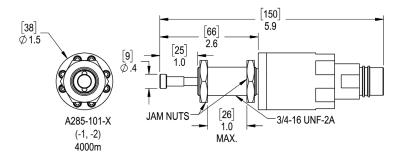




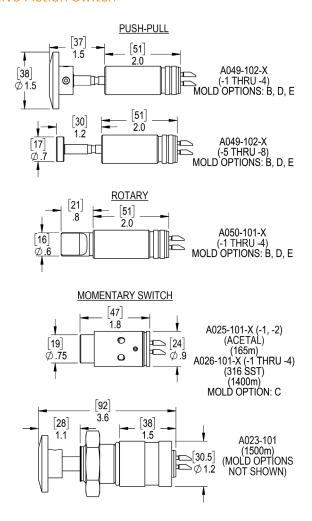
Rotary Switch (Panel Mount) with MCBH-3M Connector



Momentary Switch (Titanium) with GRE Connector



Positive Action Switch



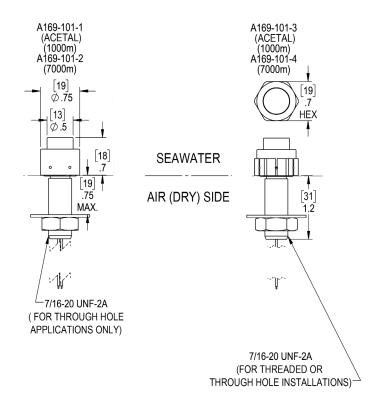
SEACON Bulkhead Mounted Switches

Drawing Number: A130-104-4

Features

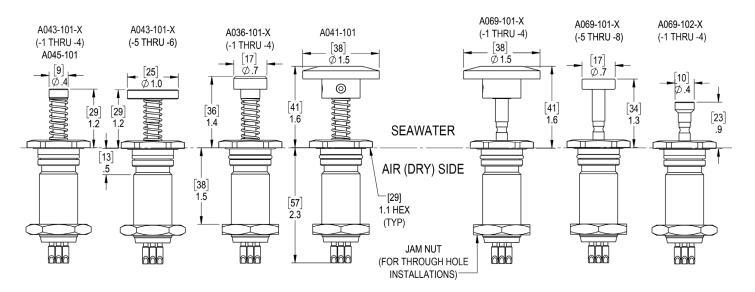
- Micro Switch, 115 VAC/28 VDC, 7amp or 1 amp max. resistive load
- Reed switch available as shown
- Housing material 316 stainless steel, optional material titanium and acetal
- 1.1" hex housing has dual o-ring seal face and radial
- A169 series has face o-ring seal only
- Mounting thread 3/4-16 UNF-2A unless specified otherwise
- Typical 3,600m operating depth with options 1,000m to 7,000m
- Custom designs available
- X= Configuration options

Momentary Reed Switch



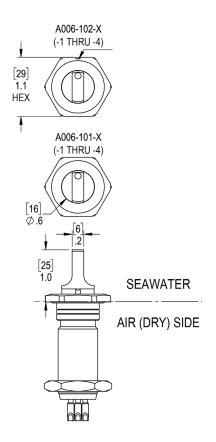
Momentary Switches

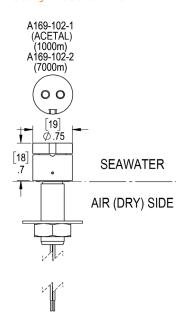
Push-Pull Switches



Rotary Switch

Rotary Reed Switch






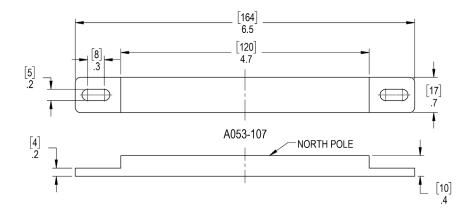
SEACON Proximity Switch Actuators

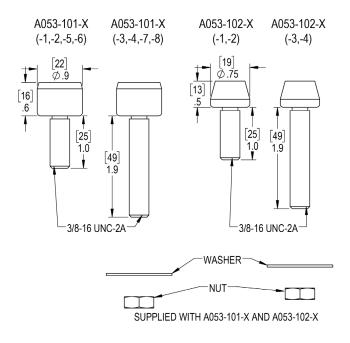
Drawing Number: A130-104-5

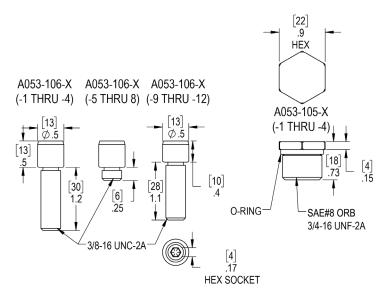
Features

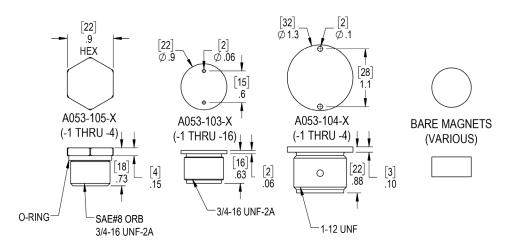
- Magnets are samarium cobalt for max. corrosion resistance
- Magnets are encapsulated in epoxy in all actuator assemblies
- Housing material 316 stainless steel, optional material titanium
- · Available as north or south pole actuation, verify the correct polarity for selected switch
- Actuator are designed for seawater use to 7,000m
- Plug style magnets do not seal in housing except A053-105-X
- Magnet size and strength determine proximity actuation distance
- Contact TE for recommended magnet for actuation distance required
- Custom designs available
- X= Configuration options







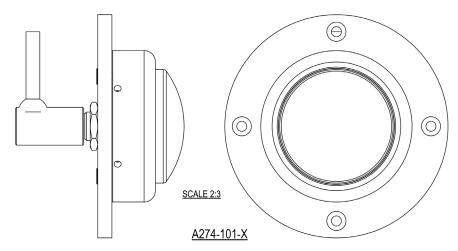




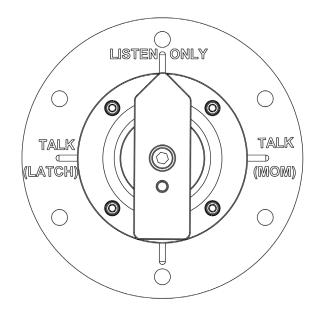
SEACON Switch Accessories

Drawing Number: A130-104-6

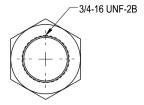
3" Push Button Assembly for Use with Micro Switch Proximity Switch Supplied Separately



Example of Multiple Position Driver Operated Switch

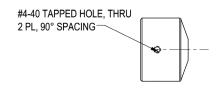


Jam Nuts



A000-180-1 (SST) A000-180-2 (TI) FOR USE WITH ALL SWITCHES WITH 3/4-16 UNF-2A THREADS

Limit Switch Button



A000-189 (SST) FOR USE WITH SWITCHES: A009-10X A043-101-X A045-101 A083-10X A108-10X

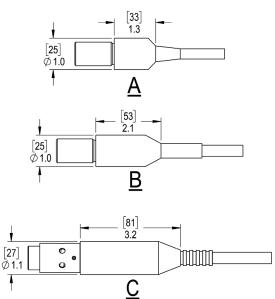
SEACON Switch Mold Options

Drawing Number: A130-104-7

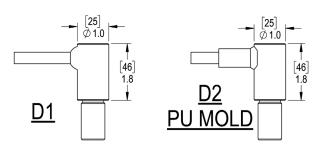
Features

- Standard mold is neoprene
- Standard cables 18/3 AWG & 18/2 SOOW cables
- Other cables can be molded with engineering approval
- TE SEACON connector options: ALL WET, WET-CON, and Micro WET-CON

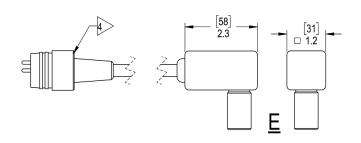
Straight Molds



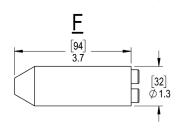
Right Angle Molds



Modular Right Angle Mold



1 in 2 Out Barrel Mold Option for Cable Assembly



Molds Suitable for the Following Switches

- A A018 SERIES
- B ALL 3/4-16 UNF SWITCHES (EXCEPT BULKHEAD)
- **C** A025 & A026 SERIES
- D1 ALL 3/4-16 UNF SWITCHES (EXCEPT BULKHEAD)
- D2 ALL 3/4-16 UNF SWITCHES (POLYURETHANE MOLD ONLY)
- **E** ALL 3/4-16 UNF SWITCHES (EXCEPT BULKHEAD
- F FOR SPLICING 18/8 SOOW CABLE TO 2-18/3 SOOW CABLES

LET'S CONNECT

We make it easy to connect with our experts and are ready to provide all the support you need. Just call your local support number or visit www.te.com/industrial to chat with a Product Information Specialist.

TECHNICAL SUPPORT

te.com/support-center

US Inside Sales:

Phone: +1 619-562-7071 Email: elcajonsales@te.com

Phone: +1 979-865-8846 Email: bellvillesales@te.com

Phone: +1 401-637-4952 Email: eastcoastsales@te.com

North America +1 800 522 6752 North America (Toll) +1 717 986 7777 EMEA/South Africa +800 0440 5100 EMEA (Toll) +31 73 624 6999 India (Toll-Free) +800 440 5100 **UK Inside Sales:**

Phone: +44 (0) 1493-652733 Email: gtyarmouthsales@te.com France Inside Sales:

Phone: +33 2 43 61 45 45 Email: offshore-ckb@te.com Brazil Inside Sales:

Phone: +55 21 3592-0920 Email: simone.carvalho@te.com

te.com/MOG

TE Connectivity, TE connectivity (logo), and SEACON are trademarks. All other logos, products and/or company names referred to herein might be trademarks of their respective owners.

The information given herein, including drawings, illustrations and schematics which are intended for illustration purposes only, is believed to be reliable. However, TE Connectivity makes no warranties as to its accuracy or completeness and disclaims any liability in connection with its use. TE Connectivity's obligations shall only be as set forth in TE Connectivity's Standard Terms and Conditions of Sale for this product and in no case will TE Connectivity be liable for any incidental, indirect or consequential damages arising out of the sale, resale, use or misuse of the product. Users of TE Connectivity products should make their own evaluation to determine the suitability of each such product for the specific application.

© 2020 TE Connectivity Ltd. All Rights Reserved.

2363096-1 01/20

